



AGENCE FRANCE TRESOR is tasked with managing the government debt and cash positions under the most secure conditions in the interest of the taxpayer.

HTTP://WWW.AFT.GOUV.FR • BLOOMBERG TRESOR • REUTERS TRESOR

## **MONTHLY BULLETIN**

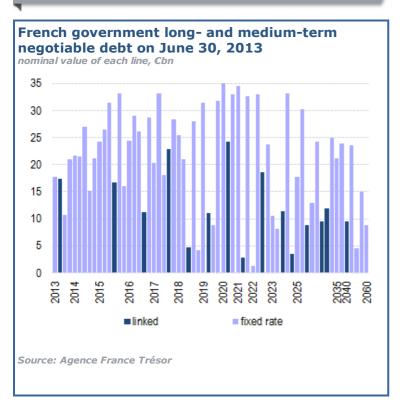
Debt general data
Primary market
Secondary market
The French economy
International comparisons
French Government negotiable debt
outstanding

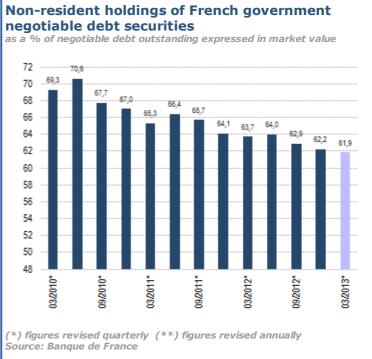
1 2 4 Egalité · Fraternire RÉPUBLIQUE FRANÇAISE 8

MENISTÈRE DE L'ÉCONOMIE ET DES PINANCES N° 278 July 2013

**Publication manager:** Ambroise Fayolle **Editor:** Agence France Trésor Available in French and English

### Debt general data

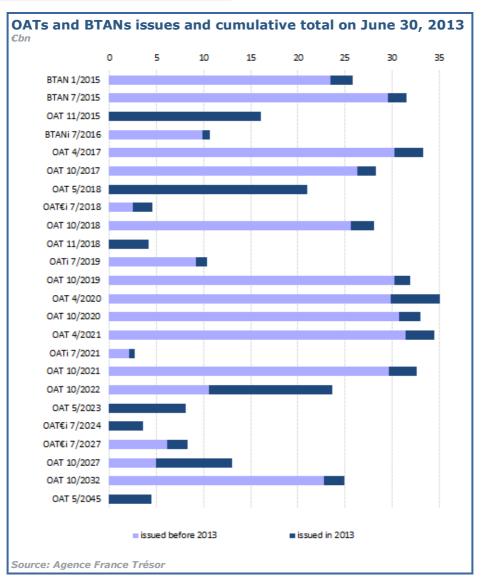


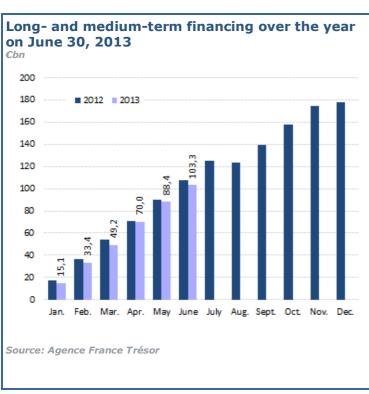


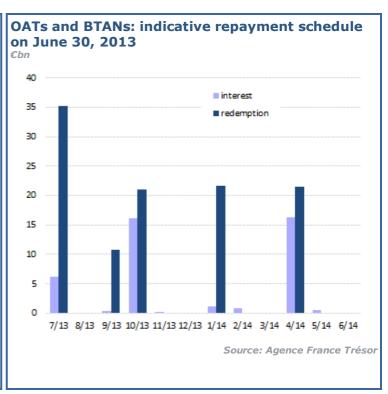
#### **Auction indicative calendar** Medium-term and index Short-term Long-term 5 12 19 26 August 2013 auction date 8 14 22 29 1 settlement date 1 September 2013 2 9 16 23 30 19 5 auction date 5 12 19 26 03 Oct 24 10 settlement date anticipated or delayed auctions (public holidays, etc.) Source: Agence France Trésor













#### **OAT and BTAN auctions - June 2013** OAT 5 BTANi 3 OAT 7 OAT 10 OAT 15 OAT 2 OAT€i 10 OAT€i 15 years years years years years years years years 04/25/2020 05/25/2023 10/25/2027 11/25/2015 11/25/2018 07/25/2016 07/25/2024 07/25/2027 0,25% 0,45% 3,5% 1,75% 2,75% 0,25% 1,85% 06/06/2013 06/06/2013 06/06/2013 06/20/2013 06/20/2013 06/20/2013 06/20/2013 06/20/2013 **Auction date** Settlement date 06/11/2013 06/11/2013 06/25/2013 06/25/2013 06/25/2013 06/25/2013 06/25/2013 Amount announced\* <6,500,---,7,500> <1,000,---,1,500> <7,000,---,8,000> 5,910 Bid amount\* 4,045 6,180 5,945 6,345 1,175 1,470 945 1,825 3,840 2,323 3,295 400 685 395 Amount served\* 4,135 NCTs after auction 0 0 0 0 0 0 0 0 Total issued amount\* 1,825 3,840 2,323 3,295 4,135 400 685 395 Bid-to-cover ratio 2,22 1,61 2,56 1,93 1,43 2,94 2,15 2,39 Weighted average price 114,39% 97,38% 101,98% 99,39% 98,72% 95,23% 103,16% 112,84% 1,3% 2,04% 2,58% 0,5% 1,24% 0,7% 0,88% Yield to maturity -0,56% Indexation coefficient\*\* 1.04608 1.01240 1.06538 -

#### BTF auctions - June 2013

	BTF	BTF 6 month	BTF
	3 month	6 month	12 month
Auction date	06/03/2013	06/03/2013	06/03/2013
Issue	12 weeks	25 weeks	51 weeks
Settlement date	06/06/2013	06/06/2013	06/06/2013
Maturity	08/29/2013	11/28/2013	05/28/2014
Amount served*	3,950	1,995	1,796
NCTs after auction*	0	76	23
Total issued amount*	3,950	2,071	1,819
Weighted average rate	0.017%	0.042%	0.082%
Auction date	06/10/2013	06/10/2013	06/10/2013
Issue	13 weeks	24 weeks	50 weeks
Settlement date	06/13/2013	06/13/2013	06/13/2013
Maturity	09/12/2013	11/28/2013	05/28/2014
Amount served*	4,499	1,598	1,596
NCTs after auction*	0	0	0
Total issued amount*	4,499	1,598	1,596
Weighted average rate	0.025%	0.048%	0.116%
Auction date	06/17/2013	06/17/2013	06/17/2013
Issue	12 weeks	23 weeks	49 weeks
Settlement date	06/20/2013	06/20/2013	06/20/2013
Maturity	09/12/2013	11/28/2013	05/28/2014
Amount served*	4,197	1,699	1,693
NCTs after auction*	60	55	0
Total issued amount*	4,257	1,754	1,693
Weighted average rate	0.033%	0.058%	0.099%
Auction date	06/24/2013	06/24/2013	06/24/2013
Issue	13 weeks	22 weeks	52 weeks
Settlement date	06/27/2013	06/27/2013	06/27/2013
Maturity	09/26/2013	11/28/2013	06/26/2014
Amount served*	4,192	1,510	1,765
NCTs after auction*	293	74	243
Total issued amount*	4,485	1,584	2,008
Weighted average rate	0.065%	0.095%	0.244%
Em			
urce: Agence France Trésor			

<sup>\* €</sup>m

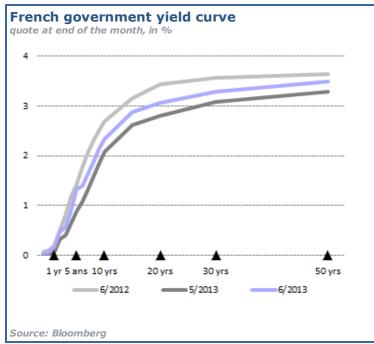
<sup>\*\*</sup> as of the settlement date Source: Agence France Trésor

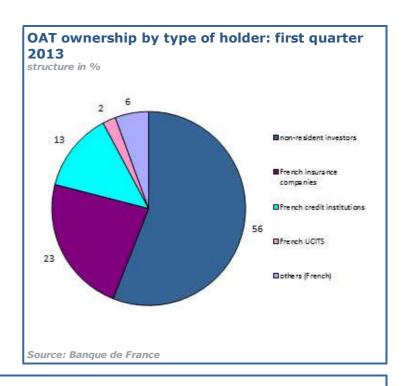


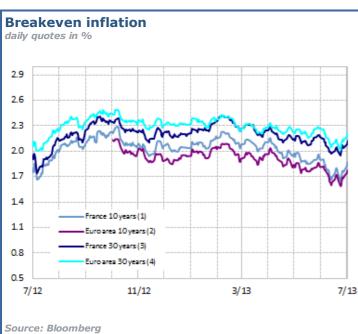




## **Secondary market**







- (1) difference between the yield of the OAT 4.25% October 2023 and the yield of the OATi 2.1% July 2023
- (2) difference between the yield of the OAT 2.25% October 2022 and the yield of the OAT  $\in$  1.1% July 2022
- (3) difference between the yield of the OAT 5.5% April 2029 and the yield of the OATi 3.4% August 2029
- (4) difference between the yield of the OAT 4.5% October 2041 and the yield of the OAT £i 1.8% July 2040

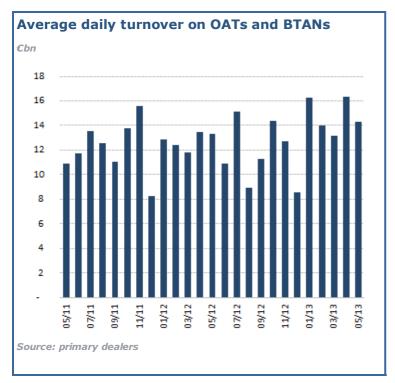
# Negotiable government debt and swaps

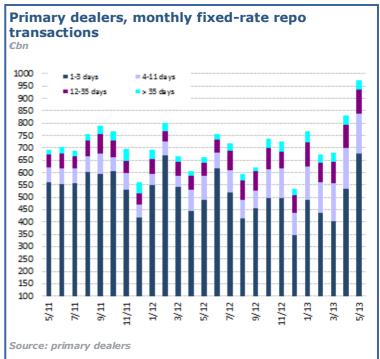
	end 2006	end 2007	end 2008	end 2009	end 2010	end 2011	end 2012	end of May 2013	end of June 2013
Negotiable government debt outstanding	877	921	1 017	1,148	1,229	1,313	1,386	1,443	1,459
of which index-linked securities	110	132	152	148	159	166	173	183	184
OAT	610	641	681	719	816	888	950	1,021	1,036
BTAN	200	202	198	215	226	247	270	249	248
BTF	66	78	138	214	187	178	167	173	175
Swaps outstanding	44	42	28	20	16	13	10	10	10
Average maturity of the negotiable	debt								
before swaps	7 years	7 years	6 years	6 years	7 years	7 years	7 years	7 years	6 years
	45 days	51 days	292 days	246 days	68 days	57 days	37 days	14 days	356 days
after swaps	7 years	7 years	6 years	6 years	7 years	7 years	7 years	7 years	6 years
	16 days	29 days	276 days	233 days	60 days	52 days	34 days	11 days	353 days

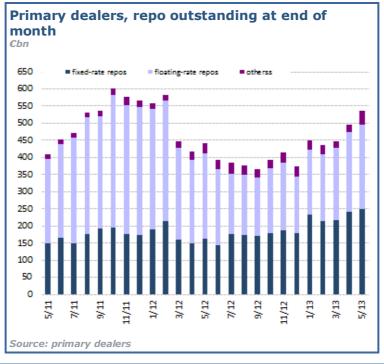


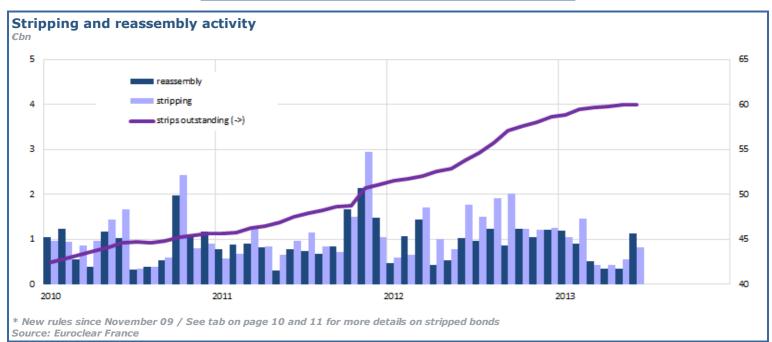


















## The French economy

### **Macro-economic forecast**

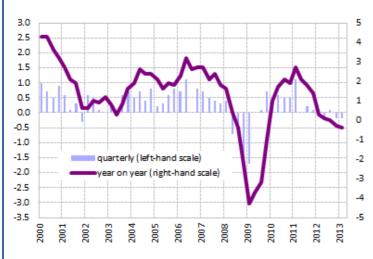
Real growth rate as a %

3			
	2012	2013	2014
French GDP	0.0	0.1	1.2
Euro zone GDP	-0.6	-0.4	1.2
Household consumption	-0.1	0.2	0.9
Business investment	-0.5	-1.0	2.4
Exports	2.5	2.0	4.5
Imports	-0.3	0.8	3.5
Consumer prices	2.0	1.3	1.75
(on an annual average basis)			

Source: Stability program 2013-2017 (04/17/2013), Eurostat (27/07/2013), DOFP (02/07/2013)

# Gross domestic product at chain-linked previous year prices

Variation in %

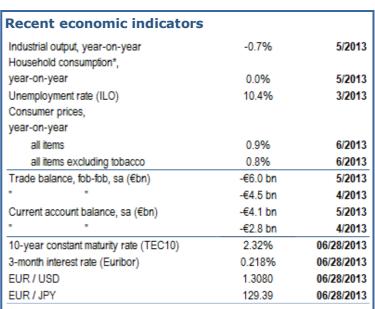


Source: Insee, quarterly national accounts (06/26/2013)

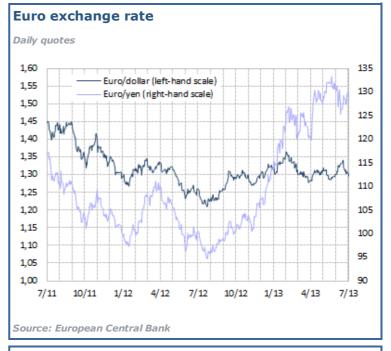
# Government budget monthly position Ebn

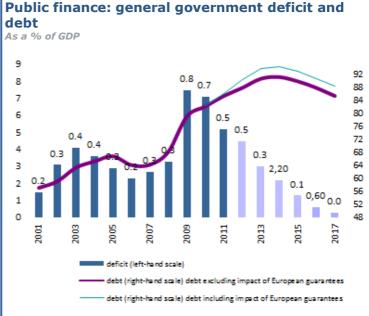
	end of May lev			evel	
	2010	2011	2011	2012	2013
General budget balance	-90.09	-88.17	-43.95	-48.32	-51.79
revenue	275.23	286.01	108.78	111.17	117.57
expenditure	365.32	374.17	152.73	159.48	169.36
Balance of special Treasury accounts	-0.63	1.00	-24.42	-21.24	-20.85
General budget outturn	-90.72	-87.17	-68.37	-69.56	-72.64

Source: Ministry of the Economy and Finance



\*manufactured goods / Sources: Insee, Ministry of the Economy and Finance, Banque de France



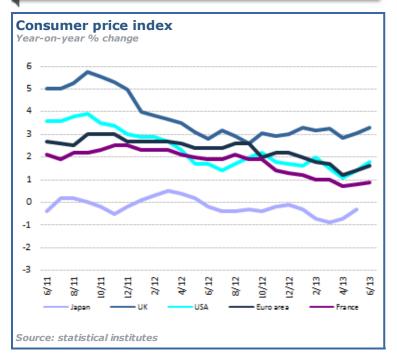


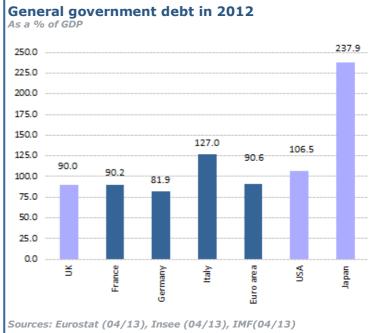
Source: Stability program 2013-2017 (04/17/2013)



August 2013	September 2013
08/07 Foreign trade in June	09/05 Job seekers Q2-2013 (BIT)
08/09 Industrial output in June	09/10 Industrial output in July
08/12 Balance of payments in June	09/11 Payroll employment: final results Q2-2013
08/14 Consumer prices: index for July	09/11 Balance of payments in July
08/14 Quarterly national accounts: first results Q2-2013	09/12 Consumer prices: index for August
08/14 Payroll employment: provisional results Q2-2013	09/16 Inflation (HICP): August index
08/16 Inflation (HICP): July index	09/24 New building starts in August
08/27 Job seekers in July	09/25 Industrial trends: monthly survey for September
08/27 New building starts in July	09/25 Job seekers in August
08/29 Industrial investments: July survey	09/27 Quarterly national accounts: final results Q2-2013
08/29 Industrial trends: monthly survey for August	09/27 Household consumption of manufactured goods in July/August
	09/27 General government debt Q2-2013

## **International comparisons**









## French Government negotiable dept outstanding

## Treasury notes at June 30, 2013

In euros

ISIN CODE Euroclear France	Bond	Outstanding	ISIN CODE Euroclear France	Face value
	Maturity 2013	28,431,000,000		
FR0114683842	BTAN 4,5% 12 July 2013	17,725,000,000		
FR0119580019	BTAN 2% 25 September 2013	10,706,000,000		0.059108
	Maturity 2014	63,880,000,000		
FR0116114978	BTAN 2,5% 12 January 2014	21,712,000,000		
FR0116843535	BTAN 3% 12 July 2014	26,964,000,000		
FR0120634490	BTAN 0,75% 25 September 2014	15,204,000,000		
	Maturity 2015	55,768,000,000		
FR0117836652	BTAN 2,5% 15 January 2015	24,280,000,000		
FR0118462128	BTAN 2% 12 July 2015	31,488,000,000		
	Maturity 2016	61,745,762,530		
FR0119105809	BTAN 2,25% 25 February 2016	24,423,000,000		
FR0119580050	BTAN 2,5% 25 July 2016	26,119,000,000		
FR0119105791	BTANi 0,45% 25 July 2016	11,203,762,530 (1)	1.04581	10,713,000,000
	Maturity 2017	38,331,000,000		
FR0120473253	BTAN 1,75% 25 February 2017	20,302,000,000		
FR0120746609	BTAN 1% 25 July 2017	18,029,000,000		

<b>Total Treasury notes</b>	248,155,762,530
Average maturity of BTNs	1 years and 356 days

(1) Indexed bonds outstanding = face value x indexation coefficient





## Fungible Treasury bonds at June 30, 2013

ISIN CODE Euroclear France	Bond	Outstanding	Indexation coefficient	Face value	Stripped
	Maturity 2013	38,487,167,051			
FR0000188955	OATi 2,5% 25 July 2013	17,414,009,372 (1)	1.18902	14,645,682,471	0
FR0010011130	OAT 4% 25 October 2013	21,073,157,679			0
	Maturity 2014	42,643,074,224			
FR0010061242	OAT 4% 25 April 2014	21,439,102,234			0
FR0010112052	OAT 4% 25 October 2014	21,203,971,990			0
	Maturity 2015	92,597,271,893			
FR0010163543	OAT 3,5% 25 April 2015	26,547,313,893			0
FR0010135525	OAT€i 1,6% 25 July 2015	16,742,958,000 (1)	1.19150	14,052,000,000	0
FR0010216481	OAT 3% 25 October 2015	33,236,000,000			0
FR0011452721	OAT 0,25% 25 November 2015	16,071,000,000			0
	Maturity 2016	57,859,000,000			
FR0010288357	OAT 3,25% 25 April 2016	29,070,000,000			0
FR0000187361	OAT 5% 25 October 2016	28,789,000,000			382,609,600
	Maturity 2017	84,348,731,600			
FR0010415331	OAT 3,75% 25 April 2017	33,250,000,000			0
FR0010235176	OATi 1% 25 July 2017	22,797,731,600 (1)	1.12888	20,195,000,000	0
FR0010517417	OAT 4,25% 25 October 2017	28,301,000,000			0
	Maturity 2018	83,389,409,820			
FR0010604983	OAT 4% 25 April 2018	25,520,000,000			0
FR0011394345	OAT 1% 25 May 2018	20,964,000,000			0
FR0011237643	OAT€i 0,25% 25 July 2018	4,723,409,820 (1)	1.03629	4,558,000,000	0
FR0010670737	OAT 4,25% 25 October 2018	28,047,000,000			0
FR0011523257	OAT 1% 25 November 2018	4,135,000,000			0
	Maturity 2019	83,259,086,090			
FR0000189151	OAT 4,25% 25 April 2019	31,478,000,000			0
FR0010850032	OATi 1,3% 25 July 2019	11,053,855,800 (1)	1.06236	10,405,000,000	0
FR0000570921	OAT 8,5% 25 October 2019	8,844,392,893			5,842,930,100
FR0010776161	OAT 3,75% 25 October 2019	31,858,000,000			0
FR0000570954	OAT cap. 9,82% 31 December 2019	24,837,397 (2)		6,692,154	
	Maturity 2020	93,276,201,750			
FR0010854182	OAT 3,5% 25 April 2020	36,032,000,000			0
FR0010050559	OAT€i 2,25% 25 July 2020	24,288,201,750 (1)	1.21593	19,975,000,000	0
FR0010949651	OAT 2,5% 25 October 2020	32,956,000,000			0
	Maturity 2021	69,843,677,400			
FR0010192997	OAT 3,75% 25 April 2021	34,492,000,000			0
FR0011347046	OATi 0,1% 25 July 2021	2,750,677,400 (1)	1.00610	2,734,000,000	0
FR0011059088	OAT 3,25% 25 October 2021	32,601,000,000			0
	Maturity 2022	76,494,947,170			
FR0000571044	OAT 8,25% 25 April 2022	1,243,939,990			718,868,400
FR0011196856	OAT 3% 25 April 2022	33,062,000,000			0
FR0010899765	OAT€i 1,1% 25 July 2022	18,512,007,180 (1)	1.08093	17,126,000,000	0
FR0011337880	OAT 2,25% 25 October 2022	23,677,000,000		, -,,	0

OATi: OAT indexed on the French consumer prices index (excluding tobacco) OAT€i: OAT indexed on the eurozone harmonized index of consumer prices (excluding tobacco)





Indexed bonds outstanding = face value x indexation coefficient Including coupons capitalized at 31/12/2010; not open to subscription Revised updated on 28/03/2010; not open to subscription

## Fungible Treasury bonds at June 30, 2013

ISIN CODE Euroclear France	Bond	Outstanding	Indexation coefficient	Face value	Stripped
	Maturity 2023	63,426,333,823			
FR0000571085	OAT 8,5% 25 April 2023	10,606,195,903			6,128,625,000
FR0011486067	OAT 1,75% 25 May 2023	8,131,000,000			0
FR0010585901	OATi 2,1% 25 July 2023	11,460,137,920 (1)	1.09436	10,472,000,000	0
FR0010466938	OAT 4,25% 25 October 2023	33,229,000,000			492,952,000
	Maturity 2024	3,590,415,280			
FR0011427848	OAT€i 0,25% 25 July 2024	3,590,415,280 (1)	1.01224	3,547,000,000	0
	Maturity 2025	17,780,928,118			
FR0000571150	OAT 6% 25 October 2025	17,780,928,118			2,872,326,900
	Maturity 2026	30,306,000,000			
FR0010916924	OAT 3,5% 25 April 2026	30,306,000,000			160,550,000
	Maturity 2027	21,821,152,040			
FR0011008705	OAT€i 1,85% 25 July 2027	8,822,152,040 (1)	1.06522	8,282,000,000	0
FR0011317783	OAT 2,75% 25 October 2027	12,999,000,000			0
	Maturity 2028	20,176,175			
FR0000571226	OAT zéro coupon 28 March 2028	20,176,175 (3)		46,232,603	
	Maturity 2029	33,833,751,130			
FR0000571218	OAT 5,5% 25 April 2029	24,265,880,458			4,191,409,500
FR0000186413	OATi 3,4% 25 July 2029	9,567,870,672 (1)	1.24758	7,669,144,000	0
	Maturity 2032	36,745,458,340			
FR0000188799	OAT€i 3,15% 25 July 2032	11,859,135,740 (1)	1.23199	9,626,000,000	0
FR0000187635	OAT 5,75% 25 October 2032	24,886,322,600			11,769,399,000
	Maturity 2035	21,183,000,000			
FR0010070060	OAT 4,75% 25 April 2035	21,183,000,000			5,643,686,000
	Maturity 2038	23,889,000,000			
FR0010371401	OAT 4% 25 October 2038	23,889,000,000			4,713,950,000
	Maturity 2040	9,556,492,540			
FR0010447367	OAT€i 1,8% 25 July 2040	9,556,492,540 (1)	1.14121	8,374,000,000	0
	Maturity 2041	23,650,000,000			
FR0010773192	OAT 4,5% 25 April 2041	23,650,000,000			7,516,627,000
	Maturity 2045	4,500,000,000			
FR0011461037	OAT 3,25% 25 May 2045	4,500,000,000			0
	Maturity 2055	14,926,000,000			
FR0010171975	OAT 4% 25 April 2055	14,926,000,000			5,982,694,000
	Maturity 2060	8,852,000,000			
FR0010870956	OAT 4% 25 April 2060	8,852,000,000			3,566,684,000

Total fungible Treasury bonds	1,036,279,274,444
Stripped outstanding	59,983,311,500
As a % strippable bonds	6.00%
Average maturity	9 years and 107 days

OATi: OAT indexed on the French consumer prices index (excluding tobacco)
OATEi: OAT indexed on the eurozone harmonized index of consumer prices (excluding tobacco)





Indexed bonds outstanding = face value x indexation coefficient Including coupons capitalized at 31/12/2010; not open to subscription Revised updated on 28/03/2010; not open to subscription (2) (3)

## Treasury bills at June 30, 2013

In euros

	Maturity	Outstanding
BTF	4 July 2013	7,780,000,000
BTF	11 July 2013	5,528,000,000
BTF	18 July 2013	8,531,000,000
BTF	25 July 2013	6,620,000,000
BTF	1 August 2013	8,325,000,000
BTF	8 August 2013	7,381,000,000
BTF	14 August 2013	8,248,000,000
BTF	22 August 2013	5,617,000,000
BTF	29 August 2013	7,949,000,000
BTF	5 Semptember 2013	5,985,000,000
BTF	12 Semptember 2013	8,756,000,000
BTF	19 Semptember 2013	6,030,000,000
BTF	26 Semptember 2013	4,485,000,000
BTF	3 October 2013	6,332,000,000
BTF	17 October 2013	7,130,000,000
BTF	31 October 2013	7,678,000,000
BTF	14 November 2013	5,635,000,000
BTF	28 November 2013	7,007,000,000
BTF	12 December 2013	5,570,000,000
BTF	9 January 2014	6,684,000,000
BTF	6 February 2014	7,538,000,000
BTF	6 March 2014	5,319,000,000
BTF	3 April 2014	8,117,000,000
BTF	30 April 2014 7,444,000,000	
BTF	28 May 2014	7,105,000,000
BTF	26 June 2014	2,008,000,000

Total Treasury bills	174,802,000,000
Average maturity of BTFs	120 days

## Securities held in reserve by Caisse de la dette publique at 30 June 2013

void

## French government negotiable debt at 30 June 2013

Total outstanding	1,459,237,036,974
Average maturity	6 years and 356 days



